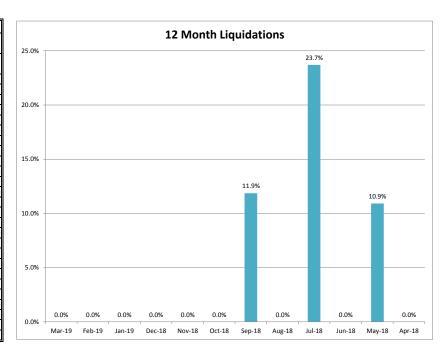
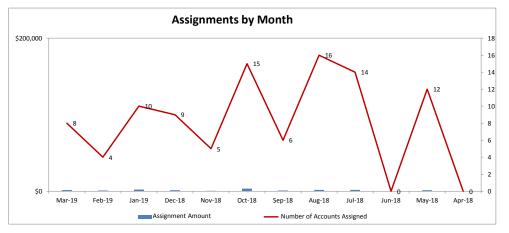
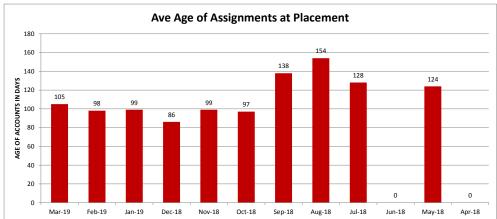
## **MINEOLA UTILITIES - 037324-2**



Client Monthly History Analysis										
		· '		Current			Accounts	Cancelled	Number	Ave
Month	Accounts Assigned	Assigned Amount	Assign Average Bal	Collected	Collected ToDate	Liquidity	Cancelled	Amount	PIF	Age
Mar-19	8	\$1,667.99	\$208.50	\$0.00	\$0.00	0.0%	6 0	\$0.00	0	
Feb-19	4	\$906.70	\$226.68	\$0.00	\$0.00	0.0%	6 0	\$0.00	0	98
Jan-19	10	\$2,276.89	\$227.69	\$0.00	\$0.00	0.0%	6 0	\$0.00	0	99
Dec-18	9	\$1,391.52	\$154.61	\$0.00	\$0.00	0.0%	6 0	\$0.00	0	86
Nov-18	5	\$567.73	\$113.55	\$0.00	\$0.00	0.0%	6 0	\$0.00	0	
Oct-18	15	\$3,523.95	\$234.93	\$0.00	\$0.00	0.0%	5 1	\$82.63	3 0	97
Sep-18	6	\$924.70	\$154.12	\$0.00	\$109.66	11.9%	6 0	\$0.00	) 1	138
Aug-18	16	\$1,771.23	\$110.70	\$0.00	\$0.00	0.0%	4	\$3,490.60	0	154
Jul-18	14	\$1,727.97	\$123.43	\$0.00	\$409.47	23.7%	6 0	\$0.00	) 2	128
Jun-18	0	\$0.00	\$0.00	\$0.00	\$0.00	0.0%	6 0	\$0.00	0	0
May-18	12	\$1,419.74	\$118.31	\$0.00	\$155.03	10.9%	6 0	\$0.00	) 1	124
Apr-18	0	\$0.00	\$0.00	\$0.00	\$0.00	0.0%	6 0	\$0.00	0	) (
Mar-18	8	\$1,673.87	\$209.23	\$0.00	\$193.52	11.6%	6 0	\$0.00	) 1	108
Feb-18	15	\$1,878.70	\$125.25	\$0.00	\$83.15	4.4%	5 1	\$2,850.09	1	130
Jan-18	5	\$902.76	\$180.55	\$0.00	\$0.00	0.0%	6 0	\$0.00	0	126
Dec-17	0	\$0.00	\$0.00	\$0.00	\$0.00	0.0%	6 0	\$0.00	0	) (
Nov-17	11	\$1,678.64	\$152.60	\$0.00	\$287.82	17.2%	6 0	\$0.00	) 2	114
Oct-17	3	\$266.53	\$88.84	\$0.00	\$0.00	0.0%	6 0	\$0.00	0	111
Sep-17	5	\$680.69	\$136.14	\$0.00	\$75.95	11.2%	6 0	\$0.00	) 1	10
Aug-17	6	\$1,302.09	\$217.01	\$0.00	\$374.46	28.8%	6 0	\$0.00	) 1	114
Jul-17	10	\$1,867.95	\$186.80	\$0.00	\$81.33	4.4%	6 0	\$0.00	) 1	11!
Jun-17	8	\$1,188.09	\$148.51	\$0.00	\$256.73	21.6%	6 0	\$0.00	) 2	122
May-17	0	\$0.00	\$0.00	\$0.00	\$0.00	0.0%	6 0	\$0.00	0	)
Previous	327	\$52,346.48	\$160.08	\$0.00	\$4,569.62	8.7%	3	\$354.27	7 32	60
ı							====			
Total	497	\$79.964.22	\$160.89	\$0.00	\$6,596,74	8.3%	6 9	\$6,777.59	9 45	43







Date: March 29, 2019